Appendix J Port of Virginia Presentation

BUILDING THE CAPACITY FOR GREATNESS



Appendix J Port of Virginia Presentation

THE PORT OF

CATALYSTS FOR COMMERCE: FY 2019

45 BUSINESSES

announced they were locating or expanding their business in Virginia

3,000,000 SQUARE FEET built or under development More than

Bringer and Bring the Bar

More than

2,801 JOBS

created across Virginia

\$2.0 BILLION invested across Virginia INTER CHANGE

More than



Data as of 7.3.19



Ocean Carrier Consolidation

90% of cargo moving through The Port of Virginia is carried by the three major alliances.



Infrastructure

Larger Vessels require more on-terminal resources on land and deeper and wider shipping channels.



West Coast Diversification

Increasing numbers of businesses are diverting cargo to the US East Coast to reduce risks to supply chains.

Industry Challenge:

To remain competitive, ports must be able to move cargo safely swiftly and sustainably inside – and outside – their gates.

Appendix J Port of Virginia Presentation

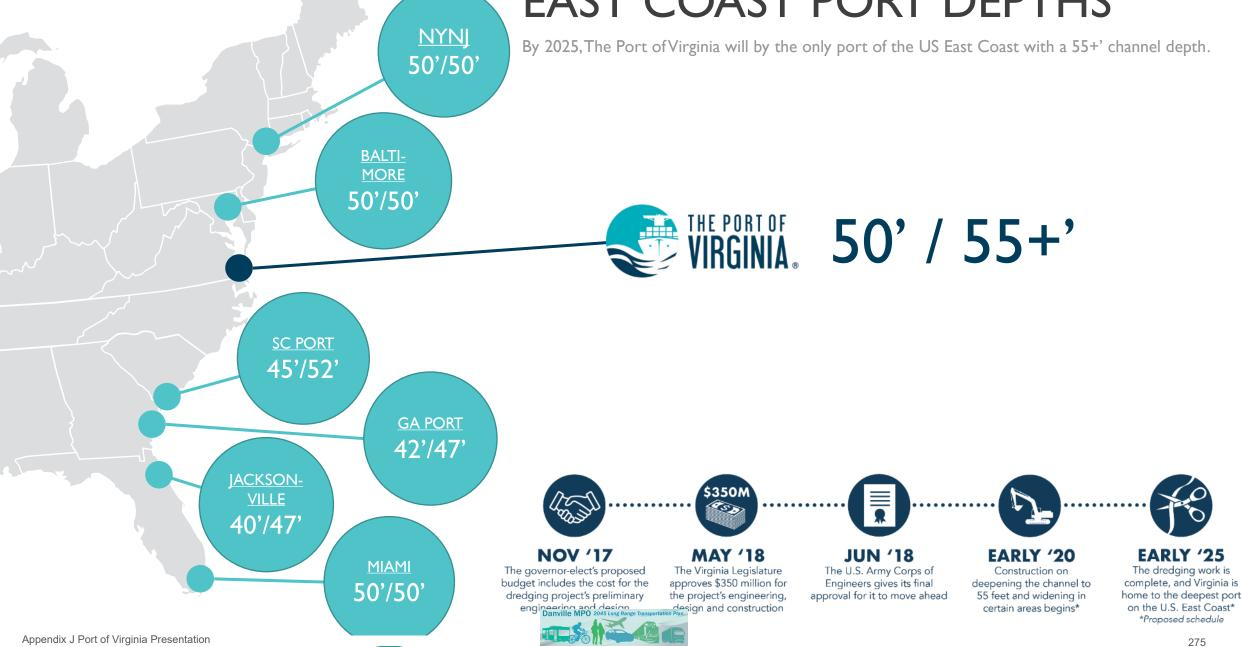
WE HAVE A HISTORY OF WELCOMING BIG SHIPS

A 69% increase in size in under five years.





EAST COAST PORT DEPTHS





286,000 NEW JOBS ACROSS THE STATE \$38 BILLION IN SPENDING \$1.1 BILLION IN NEW STATE & LOCAL TAXES

I,000,000 ADDITIONAL CONTAINERS ANNUALLY

Source: Economic Impacts of Virginia's Maritime Industry, 2013, Raymond A. Mason Scho Appendix J Port of Virginia Presentation





RICHMOND MARINE TERMINAL (RMT)

MULTI-DIMENSIONAL CARGO FACILITY • BREAKBULK • CONTAINERS

ACREAGE: 121 3X WEEKLY BARGE SERVICE DEPTH: 34 FT

CARLOAD RAIL SERVICE VIA CSX AND NORFOLK SOUTHERN

ON-TERMINAL WAREHOUSE SPACE

DIRECT INTERSTATE ACCESS

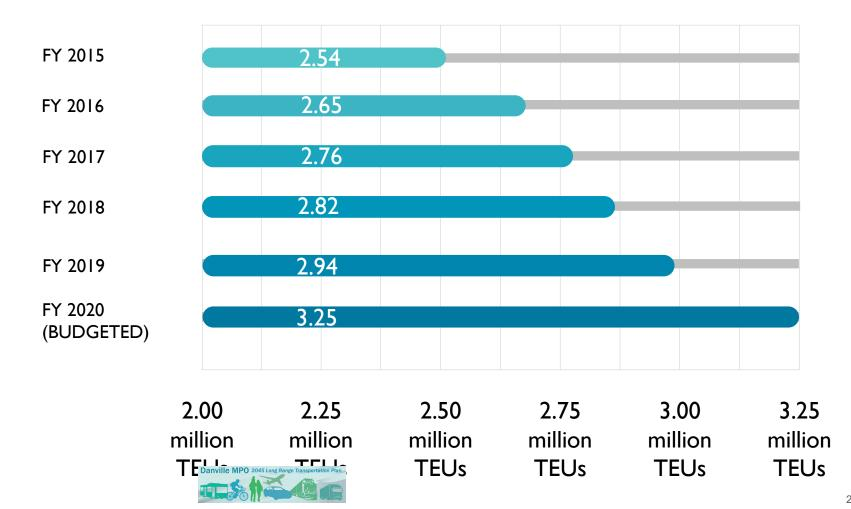
278

In 2018, we received \$15.5 million in federal grant dollars to double rail capacity at our Virginia Inland Port, add equipment, and build a new highway bridge grade separation.



RECORD-SETTING VOLUMES

We are handling more than 400,000 TEUs more than we did in FY2015 – a 15% increase.



Appendix J Port of Virginia Presentation

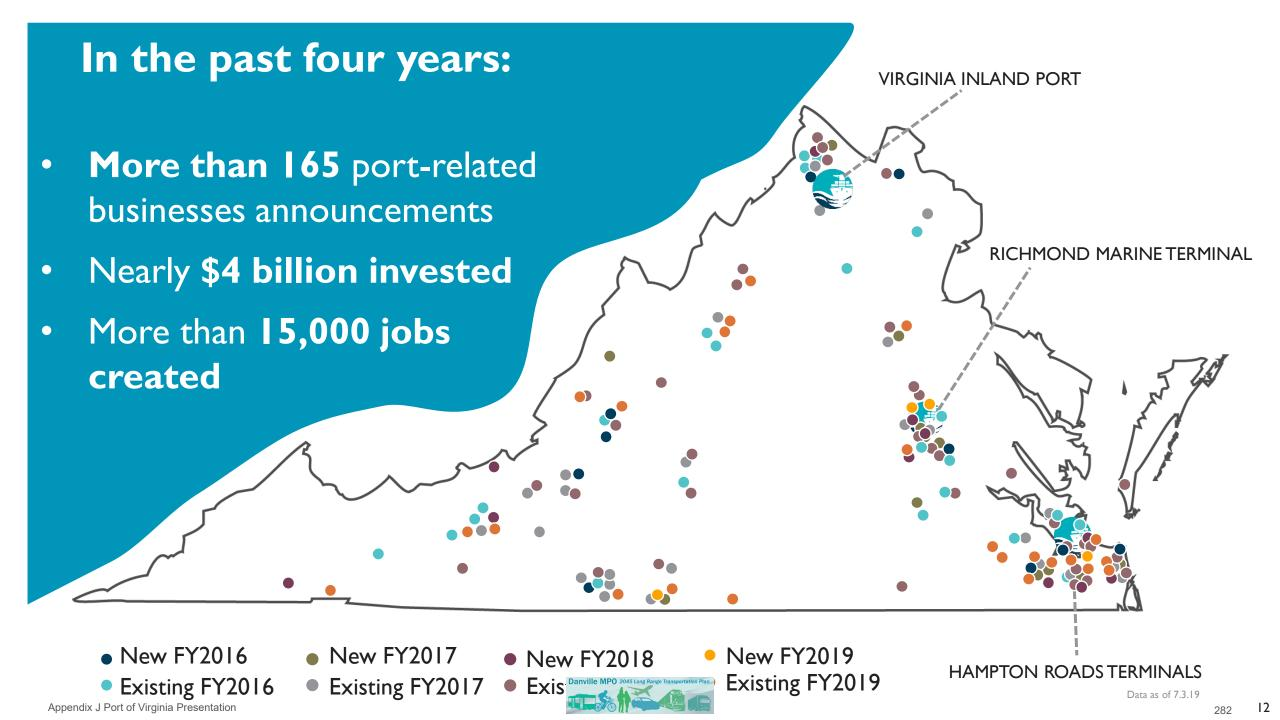
RECORD-SETTING VOLUMES

We handled 2.94 million TEUs in Fiscal Year 2019

Overall volume up 3.9% over FY 2018 Vessel calls are down 7.9% over FY 2018

Our Richmond Marine Terminal Barge service moved 33,484 containers in FY 2019





BY THE NUMBERS

We move cargo more swiftly, safely, and sustainably.



5,500 TRUCK MOVES PER DAY



APPROXIMATELY 1,500 RAIL MOVES PER DAY



150 BARGE MOVES PER DAY





WEAREVIRGINIA'S GLOBAL GATEWAY."



Stewards of Tomorrow[®]





